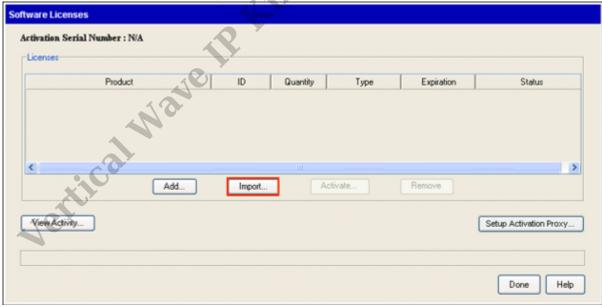
## **Import License File**

Last Modified on 09/30/2015 1:06 pm EDT

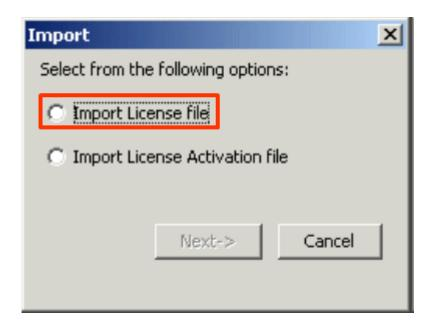
- 1. Login to Wave. (see Login to Wave IP Global Administrator).
- 2. Choose Software Licenses.



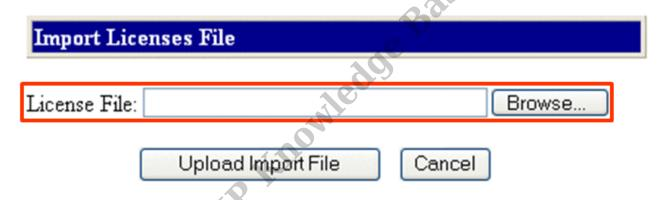
3. On the Software Licenses page choose Import.



4. Choose Import License File.



5. Browse to the license file you received from Vertical (the file extension should be .lic).



- In the Choose File dialog, select the license file and then click Open to return to the Import Licenses File dialog.
- 7. Click Upload Import File. A list of all of the licenses in the file is displayed. Scroll to the bottom of the list and click Done.
- 8. After the import finishes, the Import Licenses File dialog opens again. Click Cancel to return to the Software Licenses applet.

The next step is to activate licenses (see <u>Activating Wave Licenses</u>).

**RELATED ARTICLES** [template("related")]